

# **Eisenhower High School**

Grades 6-12 Fall 2022





### **Summary**

| Topic Description   | Results                  | Benchmark   |
|---|--------------------------|---|
| School Climate  Perceptions of the overall social and learning climate of the school.   | 37%  4 since last survey | Oth - 19th percentile compared to others nationally |
| Sense of Belonging  How much students feel that they are valued members of the school community.  | 31%  5 since last survey | Oth - 19th percentile compared to others nationally |
| <b>Teacher-Student Relationships</b> How strong the social connection is between teachers and students within and beyond the classroom. | 41%  7 since last survey | Oth - 19th percentile compared to others nationally |

1,355 responses



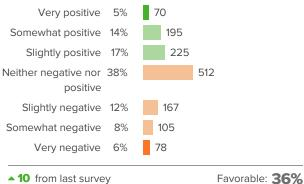


#### **School Climate**

Your average Change since last survey 1,355 responses

How did people respond?

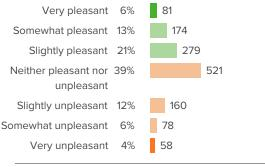
#### Q.1: How positive or negative is the energy of the school?



▲ 10 from last survey

### Very pleasant 6%

Q.2: How pleasant or unpleasant is the physical space

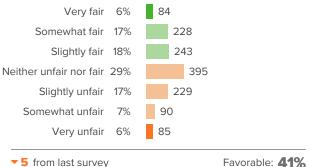


▲ 9 from last survey

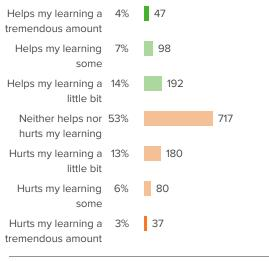
at your school?

Favorable: 40%

#### Q.3: How fair or unfair are the rules for the students at this school?



#### Q.4: At your school, how much does the behavior of other students hurt or help your learning?

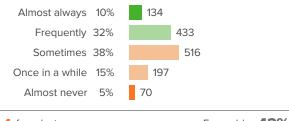


▲8 from last survey

Favorable: 25%



## Q.5: How often do your teachers seem excited to be teaching your classes?



4 from last survey

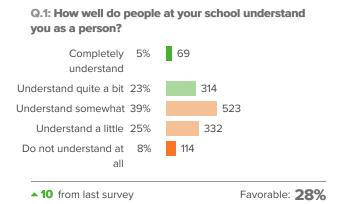
Favorable: 42%

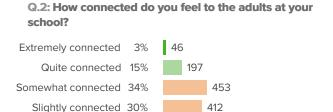


### **Sense of Belonging**



How did people respond?



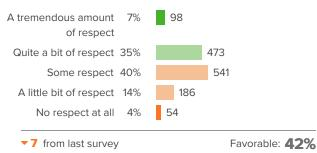


▼2 from last survey Favorable: **18%** 

Not at all connected 18%

244

## Q.3: How much respect do students in your school show you?



Matter a tremendous 6% amount

Matter quite a bit 23% 305

Matter somewhat 40% 541

Matter a little bit 21% 280

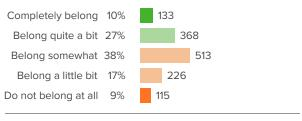
Do not matter at all 11% 148

A 11 from last survey Favorable: 28%

Q.4: How much do you matter to others at this school?



## Q.5: Overall, how much do you feel like you belong at your school?



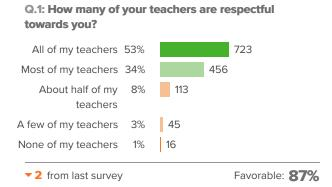
▲ 11 from last survey Favorable: 37%



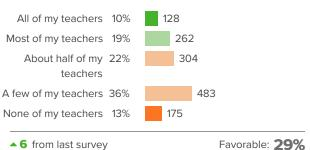
### **Teacher-Student Relationships**



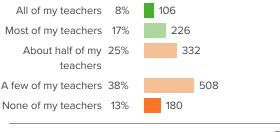
How did people respond?





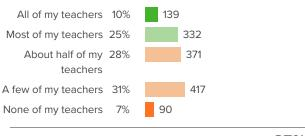


Q.3: If you came back to visit class three years from now, how many of your teachers would be excited to see you?



Favorable: 25% ▲ 11 from last survey

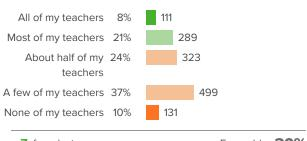
Q.4: When your teachers ask how you are doing, how many of them are really interested in your answer?



▲ 15 from last survey Favorable: 35%



## Q.5: How many of your teachers would you be excited to have again in the future?



▲ 7 from last survey Favorable: 30%